



Kha Shing Enterprises Co., LTD.

Tel: +886 7 8020345 | Fax: +886 7 8021138 | sales@khashing.com.tw No.10, Guangyang St., Xiaogang Dist., Kaohsiung City 812, Taiwan (R.O.C.)



VELCOME TO MONTE FINO CUSTOM YACHTS

Monte Fino Yachts are built by Kha Shing Enterprises Co. Ltd., one of the world's largest luxury yacht builders with more than 30 years of building experience and who have already delivered more than 1,000 yachts world-wide.

Monte Fino Yachts offer magnificent interior & exterior styling and a level of quality and attention to detail that make for luxurious comfort and enjoyment, whether cruising contertaining friends at the dockside. Stunning interior fittings, quality veneers, laminate and marble combine with fine craftsmanship to create a tailor-made interior to suit a pastes and lifestyle.


Our proven record of repeat orders from existing Monte Fino owners have made Monte Fino one of the best value choices in yachting today. Not only do we focus on building a quality and unique luxury yacht, but alongside our dealers we invest a lot of time looking after our Monte Fino owners to ensure they have the best yachting experience and enjoyment from their Monte Fino Yacht.

f you are seeking a dream yacht that defines your personal identity, look for our dealer and distributors in your region and....

EMBARK ON YOUR JOURNEY with MONTE FINO



IT'S ALL ABOUT THE EXPERIENCE



) | Desig

Our team will work closely with you to enhance and focus your ideas into a yacht which encompasses your vision and dream. An initial personalized layout will be provided by your appointed project managers following your first consultation. This initial pre-order service will allow you to consider the benefits of custom yachting before commitment and will be a starting point which will continue through the construction of your dream yacht.

Construction

Through a series of draft outlines, colour renderings and / or CAD drawings, our engineering team will layout every detail from the largest structural equipment to the smallest corner. Skilled staff at our shipyard along with our dedicated team document your yacht's construction. The development of your yacht is closely monitored by staff who will provide you with periodical digital pictures, reports, updates and scheduling data.


Delivery

During the delivery process, beginning with a sea trial, we ensure that every system and component is checked and rechecked before your yacht leaves the shipyard. On arrival at your home port, our dealers and their commission team will ensure all systems are up and running and ready for your use.

Support and After Service

You will find the Monte Fino team and dealers are ready to respond to anything you may encounter along your future journeys. During the warranty period we act coordinator for any necessary repairs, and on a long term basis we continue to provide parts and service support for your Monte Fino yacht.

MONTE FINO RANGE OVERVIEW













Model •	Monte Fino 122	Monte Fino 112	Monte Fino 100	Monte Fino 76/80	
Length overall •	122'-0" (37.18 m)	112'-00" (34.14 m)	100'-0" (30.48 m)	77'-3" (23.54 m)	
Maximum Beam •	24'-0" (7.32 m)	22'-6" (6.86 m)	22'-6" (6.86 m)	19'-0" (5.79 m)	
Draft •	6'-1" (1.85 m)	5'-06" (1.70 m)	6'-1" (1.85 m)	4'-10" (1.47m)	
Main Engine •	CAT C-32 Acert 1700 HP x 2	Twin CAT C-32 Acert 1825 MHP	CAT C-32 Acert 1600 HP x 2	CAT C-32 Acert 1,450 HP x 2	
Fuel capacity (US Gallons) •	6,070	4,000	3,000	1,400	
Fuel capacity (Litres) •	22,975	15,141	11,356	5,299	
Fresh water capacity (US Gallons) •	1,350	600	600	300	
Fresh water capacity (Litres) •	5,110	2,271	2,271	1,135	
Cabins •	5+3 crew	4+3 crew	4+2 crew	4+1 crew	
Berths •	12+7 crew	8+5 crew	8+4 crew	8+2 crew	
Head Compartments •	6+3 crew	5+2 crew	4+2 crew	3+1 crew	
Building material •	FRP	FRP	FRP	FRP	

■ 07 MF range

MONTE FINO RANGE OVERVIEW















Model	•	Monte Fino 85w / 90w	Monte Fina 75w / 80w	Monte Fino 70 Fly	MFS 62	echo 24
Length overall		85'-0" (25.90 m)	75'-0" (22.86m)	70'-0" (21.33m)	63'-3" (19.29m)	84'-0" (25,60 m)
Maximum Beam	•	20'-0" (6.09 m)	19'-0" (5.79 m)	19'-0" (5.79 m)	17'-6" (5.3 m)	20'-04" (6.20 m)
Draft	•	5'-03" (1.6 m)	4'-10" (1.47m)	4'-10" (1.47m)	3'-6" (1.06m)	5° 0- 5/8"(1,539 m)
Main Engine	•	CAT C-32 Acert 1,450 HP x 2	CAT C-32 Acert 1,450 HP x 2	CAT C-32 Acert 1,450 HP x 2	Cummins Zeus 3000 QSM 715 HP x 3	Cummins QSM 11 715hp x 2
Fuel capacity (US Gallons)		2,200	1,400	1,200	950	4,040
Fuel capacity (Litres)	•	8,327	5,299	4,542	3,596	15,290
Fresh water capacity (US Gallons)		500	300	200	250	793
Fresh water capacity (Litres)	•	1,892	1,135	757	946	3,000
Cabins		4+2 crew	3+1 crew	4	3+1 crew	4+2 crew
Berths	•	8+4 crew	6+2 crew	8	6+2 crew	8+4 crew
Head Compartments		4+1 crew	3+1 crew	3	2+1 crew	4+1 crew
Building material		FRP	FRP	FRP	FRP	FRP

■ 09 MF range



MONTE FINO RANGE





MY | motor yachts

The all -new Monte Fino range, has been developed between U.K. based Humphreys Yacht Design and the Kha Shing engineering team. The entire range comes with standard open Fly Bridge profile and optional Hard Top or alternatively a Sky Lounge for owners seeking additional space. Each Monte Fino can be further customized from a wide selection of interior and exterior options. As with all of the Monte Fino ranges we offer an extremely high specification, ensuring that the finished yacht comes extensively equipped for a safe and comfortable cruising experience









Monte Fino 122

This is the flagship of Monte Fino range. A Dubois Naval Architects displacement motor yacht designed with high volume, well developed space planning and a contemporary appearance, excellent value features and styling are just part of this magnificent Super yacht.





Fly Bridge





Main Deck

Upper Deck Lower Deck 16 ■





Monte Fino 100

The new Monte Fino 100 offers a spacious interior deck level master stateroom.



Fly Bridge



LINGS





18 ■

Main Deck

Lower Deck







Custom Interior

From galley to stateroom, every space of the interior can be custom made to suit your unique taste and living style.





Monte Fino 76

The Monte Fino 76 is our successful mid-range motor yacht designed in Europe by U.K. based Humphreys Yacht Design team. As with all the Monte Fino ranges, the 76 offers owners an incredible yachting experience and the option to customize at a level envied by other manufacturers.



Lounge



Main Deck



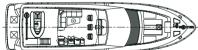
Fly Bridge



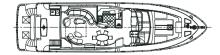
Lower Deck











MYw | wide body motor yachts











MF45 CAT Fly







Lavout A





Layout B



TECHNICAL DATA

Fresh water capacity	FRP	Hull material
Holding tank capacity	44'-06" / 13.60m	Length overall
Main engine	38' / 11.8m	Waterline Length
Cruising speed	15'-00"/ 4.57m	Beam
Max. Speed	2'-08"/ 0.82m	Draft
Crew	18.2 tons / 18,200 kg	Displacement
Durability	450 US Gallons / 1,703 Litres	Fuel capacity

100 US Gallons / 378 Litres

c. 11.6hr @ 2800RPM

30 US Gallons / 113 Litres CMD Twin Zeus / QSB 480HP

24 knot

28.1 knot



ZEUS DRIVE

- · Performance
- ·Safety
- · Vessel Control



MFS 112 Interior

MFS (Monte Fino Sports)

The new Monte Fino Sports range offers yachts with exceptional performance and aggressive and sleek exterior profile. Engines are carefully selected based on the characteristic of the hulls, estimated displacement, and performance requirements.

The first two models of 62′ and 112′, have been developed by US based Setzer Design Group. The 62′ will be compatible with the latest POD Drive engine systems and Cummins Zeus system. An optional fly bridge is also available. The standard 112 will feature large deck areas for sun bathing and aft deck dining. The interior of the 112 can be fully customized, and many design options are being explored by our team.





Monte Fino 62 Sport

■ 31 MFS

The 62 Sport is the first Monte Fino equipped with the exciting pod propulsion system that delivers a whole new level of performance, fuel efficiency, protection and vessel control.





Lower Deck Main Deck



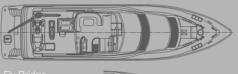


The Monte Fino ecHo is an exciting new project in development with U.K. based Humphreys Yacht Design. The very name is a play on words, the H representing the Humphreys studio and its considered response to the push required towards ecological improvement in yachting sport.

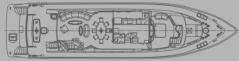
One of the core fundamentals of the project is that the boat must itself be a destination rather than just a means of getting from A to B, a yacht on which an owner will really want to spend time and where speed, in consequence, is of very much secondary importance. "The challenge is more to offer fun and facilities with much reduced drain on unsustainable resources."



Custom













INTERIOR











Galley

In the galley of this recent 122 Superyacht, cream marble counter tops give this yacht a luxurious finish to a functional area using natural wooden hues.






Bathroom

Bathrooms can be fully customized with choice of sink, faucet, walk-in shower, Jacuzzi tub, granite or marble finish as shown in these photos.












Spacious Bow Deck


A spacious bow deck can be incorporated in your Monte Fino for private entertaining & enjoyment while at sea or marina.






Jacuzzi Tub

Optional Jacuzzi tub with sun pad can be incorporated in the bow.







Engine Room

All Monte Fino engine rooms are designed & planned for ease of access to all equipment.




Our company began life as the Kha Shing Lumber Co. Ltd. At the time, it was a small factory involved in the timber trade located in Linhai Industrial Park Kaohsiung. In 1977 the three Gong brothers set a joint venture with shareholders Cheng, Ho and Chuang to buy the factory and began building yachts. (The company continued to use the name Kha Shing Lumber Co., Ltd until 1997 when it officially changed its name to Kha Shing Enterprises Co. Ltd) a year later, the company delivered its very first pleasure yacht into Seattle, USA in August 1978.

10 years later, Kha Shing' business continued to grow steadily. It even set a record of delivering 94 yachts in one year, winning Taiwan the accolade of being "the yacht kingdom of Asia".

Kha Shing did not sit still at this point but began to focus instead on larger, high quality and custom-built luxury yachts. A decision that has stood the test of time.

The yard continued winning over customers and in October 2007 launched the 1000th yacht, the first shipyard to pass this milestone in Taiwan.

Looking back over the past thirty years Kha Shing still stands at the pinnacle of the yacht building industry. In the future, we plan to continue the development and innovation of even more refined and unique yachts ensuring Kha Shing will continue to be recognized as one of the worlds most respected yacht builders.





1993

Introduced first Monte Fino 90 ft motor yacht with wide-body design on wider beam hull. The first yacht was sold and delivered to a Japanese client.



2000

Completed and delivered Monte Fino 110 ft, the first fully customized Monte Fino and was the biggest composite yachts built and delivered from Taiwan.



2007

Team up with UK HYD (Humphreys Yacht Design) to re-design popular Monte Fino models including 76, 86 and 100.



2009

Launched Monte Fino 122, the flagship and largest Monte Fino ever built with styling from Dubois.



1990

Delivered new Monte Fino 64 and 78 to European dealer and displayed at Düssel dorf BOOT boat show.



1996

New USA Monte Fino dealer took delivery of first Monte Fino 68.



2001

Completed and delivered Monte Fino 105 ft custom yacht to existing Monte Fino 90 owner in Europe.



2008

Introduced first Monte Fino 76 designed by Humphreys Yacht Design (HYD) at Southampton Boat Show



2010

Introduced first Monte Fino 100 designed by Humphreys Yacht Design (HYD)



